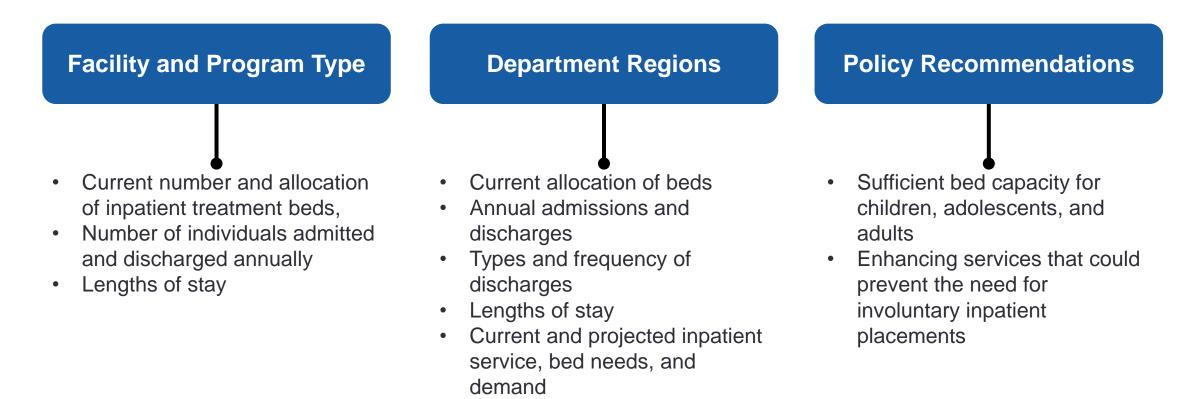


### STATE OF FLORIDA BEHAVIORAL HEALTH GAP ANALYSIS

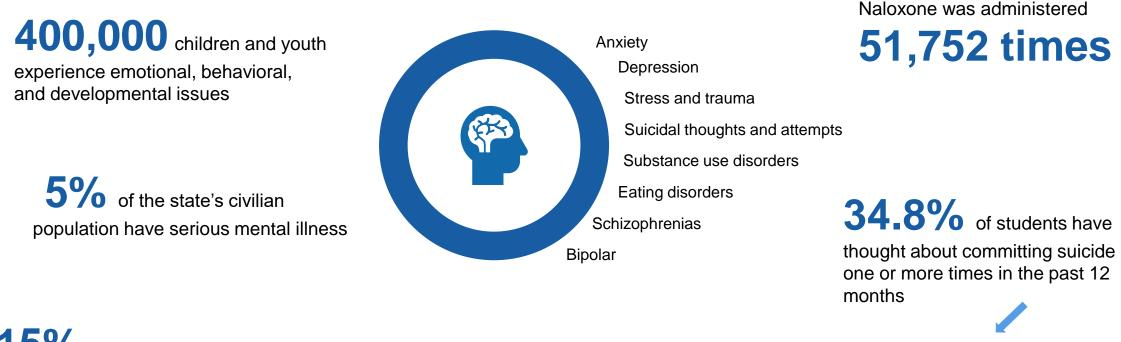
March 5, 2025 Bill Hardin Office of Substance Abuse and Mental Health Legislative Charge: Senate Bill 330 – the Behavioral Health Teaching Hospitals Act – requires DCF to contract for a detailed study of bed capacity and demand



Inpatient treatment services for adults with serious mental illness and children with serious emotional disturbance or psychosis in the state's forensic inpatient, safety-net voluntary and involuntary civil inpatient placement, and Medicaid statewide inpatient psychiatric programs.



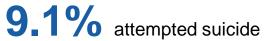
Behavioral health includes an individual's emotional, psychological, social state of wellbeing, and the consumption of select substances



**15%** of individuals have struggled with substance use disorder within the past year

**98.5%** of the counties in Florida have either partial or complete shortage

of mental health professionals



**2.9 million** people, used illicit drugs within the past month



# Several government agencies contribute significantly to addressing the diverse behavioral health needs of individuals and communities



The Florida Department of Children and Families (DCF) is responsible for overseeing a statewide system of care focused on the prevention, treatment, and recovery of children and adults with serious mental illnesses or substance use disorders.



The **Florida Department of Education (FLDOE)** plays a crucial role in implementing mental health education programs, providing school–based mental health services, and collaborating with other state agencies to coordinate support for students.



The Florida Department of Corrections (FDC), the state's largest agency and the third–largest state prison system in the U.S., provides mental health assessments, counseling, and treatment, as well as substance abuse programs aimed at long–term recovery.

Managing Entities The mission of the **seven Managing Entities** across the state is to educate, promote, facilitate, collaborate, and advance the behavioral health recovery of individuals and families. MEs oversee the state and federal substance abuse and mental health system of care.

Health Insurers **Health insurers** across Florida provide coverage for mental health services enabling residents to have access to care. Plans are offered by various health insurance providers include coverage for services such as, counseling, psychiatric evaluations, medication management, and inpatient and outpatient treatment.

CORIDA COLORIDA STATES

youth.



The Florida Department of Health (DOH) is committed to protecting and promoting the health of all Floridians. The DOH provides mental health assessments, counseling, substance abuse treatment, crisis intervention services, implements

The Florida Agency for Health Care Administration (AHCA)

coverage to low-income individuals and families, and is primarily

administers the state's Medicaid program, providing health

responsible for the state's estimated \$35 billion Medicaid program, which serves 4.3 million Floridians in SFY 2024–25.

The Florida Department of Juvenile Justice (DJJ) plays a

the mental and emotional well-being of at-risk and delinquent

crucial role in the behavioral health system of care by addressing



The **Agency for Persons with Disabilities (APD)** serves the needs of over 60,000 Floridians with developmental disabilities who may receive social, medical, behavioral, residential, and/or therapeutic services

Behavioral Health Providers Behavioral health service providers include a wide range of professionals and organizations, such as psychiatrists, psychologists,, social workers, and community–based agencies. They offer an array of services, including therapy, psychiatric evaluations, medication management, and crisis intervention.



# The Florida Department of Children and Families Behavioral Health System of Services Across the Continuum of Treatment, Rehabilitation, and Supports

Providing children, adolescents, and adults with services and supports to meet the varied behavioral health needs

Florida Assertive Community Treatment		Aftercare services	Case Management	
(FACT)		Comprehensive Community Service Team –	Day Care Services	
Short-term Residentia	al Treatment	Individual or Group	Drop–In/Self–Help Centers	
Intermediate Level FACT	Residential Treatment	Day-night Services	Incidental Expenses	
Outpatient Services	Crisis Stabilization	Educational Services	Information and Referral	
Residential Level I Intervention			Prevention	
Residential Level II Inpatient Services		Florida Self–Directed Care	Residential Level 4	
Medical Services		Supportive Housing	Respite Services	
Community Action Treatment Teams		Supported Employment	Room and Board with Supervision Levels	
Crisis Support/Emerge	ency (includes MRT)		1–3	
In–Home and On–Site	Services	Mental Health Clubhouse	Service Planning and Coordination	
Juvenile Incompetent to Proceed Program		Residential Level 3	Peer Support	
Treat	ment	Rehabilitation	Supports	
Behavioral Health System of Services				



Psychiatric Bed Capacity And Utilization – Examining Bed Availability And Usage Across Psychiatric Inpatient Facilities Among **Children And Adolescents** 

**93** facilities serve children and adolescents



**485,373** total bed days (statewide)

Facility Type	Number of Facilities	Total Number of Beds	Average Length of Stay	Occupancy Rate
Juvenile Incompetent to Proceed (JITP) Program	1	48	153	92%
Hospitals with psychiatric beds	18	406	6	63%
Specialty psychiatric hospitals (Class 3)	19	494	4.9	50%
Crisis stabilization units	22	237	3.7	73%
Residential treatment centers	19	636	209.3	81%
Short-term residential treatment unit	1	16	95.2	38%
Specialized therapeutic group home	13	128	249.6	65%

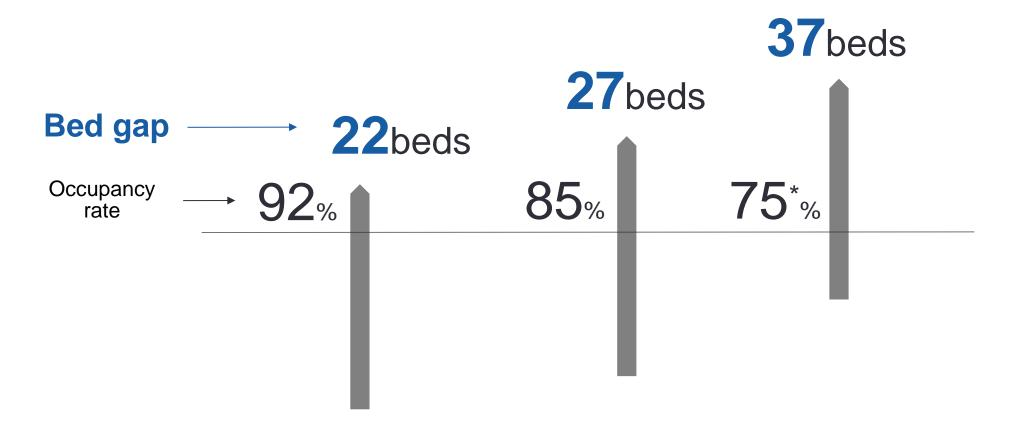
**50,000** children and adolescents were discharged from psychiatric beds

from inpatient treatment services and crisis stabilization units



The One JITP Facility, The Most Restrictive Care Setting For Children And Adolescents, Has 48 Beds And Treats Children And Adolescents Who Require In–patient Services

Calendar year 2029 projected bed capacity gaps will vary based on target occupancy rates



\*The target rate occupancy rate defined in Florida Administrative Code.



Region/Facility	Hospitals With Inpatient Psychiatric Units	Specialty Psychiatric Hospitals	Crisis Stabilization Units	Residential Treatment Centers	Short-term Residential Treatment Facilities	Specialized Therapeutic Group Homes	Projected Bed Gaps
Northeast	2	4	2	5	N/A	0	13
Northwest	1	3	N/A	+	N/A	N/A	4
Central	9	11	7	80	N/A	2	107
Southeast	11	3	1	+	N/A	3	15
Suncoast	5	10	5	+	N/A	1	21
Southern	0	N/A	0	+	1	0	1
Projected Bed Gaps	29	31	15	85	1	6	

Notes: + indicates a projected surplus in bed capacity for the given region. N/A indicates that there were none of the given type of facility in the specified region and thus demand projections could not be calculated. Totals may appear not to sum due to rounding.



Psychiatric Bed Capacity And Utilization – Examining Bed Availability And Usage Across Psychiatric Inpatient Facilities Among Adults

95%



### 3,058,271

total bed days (statewide)

Facility Type	Number of Facilities	Total Number of Beds	Average Length of Stay	Occupancy Rates
State mental health facilities - forensic	3	1335	185	98%
State mental health facilities - civil	2	1,850	713	90%
Hospitals with psychiatric beds	71	2,573	5.3	59%
Specialty psychiatric hospitals (Class 3)	33	2,000	6.6	92%
Crisis stabilization units	42	726	4.3	107%
Residential treatment facilities	141	2,634	80	73%
Short-term residential treatment unit	9	200	56.5	53%

241,615 children and adolescents were discharged from psychiatric beds

from inpatient treatment services and crisis stabilization units



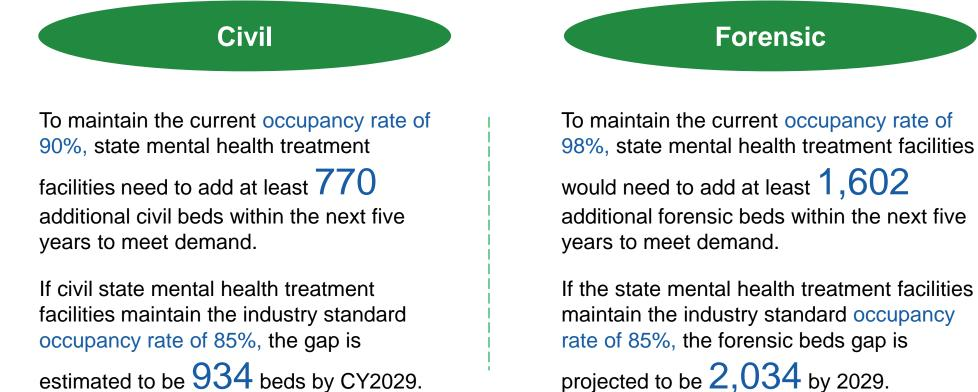
CY2029 projected bed capacity gaps vary across facility types and are informed by population growth rates, occupancy rates, utilization, and/or waitlists, **adults** 

Region/Facility	Hospitals With Inpatient Psychiatric Units	Specialty Psychiatric Hospitals	Crisis Stabilization Units	Residential Treatment Facilities	Short-term Residential Treatment Facilities	Projected Bed Gaps
Northeast	31	17	7	41	N/A	96
Northwest	16	9	4	+	10	39
Central	32	62	27	25	+	146
Southeast	36	25	6	68	2	137
Suncoast	41	52	14	45	11	163
Southern	33	4	4	26	N/A	67
Projected Bed Gaps	190	169	62	205	23	

Notes: + indicates a projected surplus in bed capacity for the given region. N/A indicates that there were none of the given type of facility in the specified region and thus demand projections could not be calculated. Totals may appear not to sum due to rounding.



### Assessing the projected gap in capacity in **civil and forensic state mental health** treatment facilities by CY2029, adults



projected to be 2,034 by 2029.

Forensic

State mental health treatment facilities are facing increased waitlists for civil and forensic beds. Between 2021 and 2024, waitlists grew annually by 7% for civil beds and 6% for forensic beds, a trend expected to continue in the coming years.



## Efforts should focus on prioritizing investments to improve access and ease utilization of high cost, high intensity services

Facilities and services highlighted are areas to considered prioritized investments

Florida Assertive Community Treatment		Aftercare services	Case Management	
(FACT)		Comprehensive Community Service Team –	Day Care Services	
Short-term Residentia	al Treatment	Individual or Group	Drop–In/Self–Help Centers	
Intermediate Level FACT	Residential Treatment	Day-night Services	Incidental Expenses	
Outpatient Services	Crisis Stabilization	Educational Services	Information and Referral	
Residential Level I Intervention			Prevention	
Residential Level II Inpatient Services		Florida Self–Directed Care	Residential Level 4	
Medical Services		Supportive Housing	Respite Services	
Community Action Treatment Teams		Supported Employment	Room and Board with Supervision Levels	
Crisis Support/Emerg	ency (includes MRT)		1–3	
In–Home and On–Site Services		Mental Health Clubhouse	Service Planning and Coordination	
Juvenile Incompetent to Proceed Program		Residential Level 3	Peer Support	
Treatment		Rehabilitation	Supports	
Behavioral Health System of Services				



Treatment services enable increased access to varied acuities of care for children, adolescents, and adults

Florida Assertive Community Treatment (FACT)

29 additional Florida Assertive
 Community Treatment teams needed

**Intermediate Level FACT** 

- Three additional Intermediate Level Florida Assertive Community Treatment teams needed.
- One team each in the Southern, Suncoast, and Central regions

Crisis Support/Emergency (includes Mobile Response Team) Juvenile Incompetent to Proceed (JITP) Program

Seven additional MRTs needed in the Northwest region

22 – 37 additional beds needed



### Residential services encompass care across the treatment, rehabilitation, and support continuum

	Residential Level I	
	Residential Level II	
Residential Level 3		
Residential Level 4		
	Room and Board with Supervision Levels 1–3	
Children an	d adolescents	Adults
Specialized therapeutic group homes	Residential Treatment	Residential Treatment
Currently no specialized	<ul> <li>72 – 106 beds needed</li> </ul>	<ul> <li>149 – 205 beds needed</li> </ul>

- Currently no specialized therapeutic group home in operation in the Northwest region.
- 17 beds needed (one ٠ specialized therapeutic group home [average of 10 beds per facility] in Northwest and seven beds in remaining regions)

The neuron needed

zus peus neeueu



## Short term residential treatment and crisis stabilization offer more recovery-oriented treatment options







Inpatient psychiatric facilities offer treatment in an intensive, structured setting

### **Inpatient Services**

Children an	d Adolescents	Adults		
Hospital w/ inpatient psych unit	Specialty psychiatric hospital	Hospital w/ inpatient psych unit	Specialty psychiatric hospital	
• 28 beds needed	Currently no specialty psychiatric hospital in operation in the Southern region • <b>57 beds needed</b> (one specialty psychiatric hospital [average of 26 beds per facility] in Southern region and 31 beds in remaining regions)	• 189 beds needed	• 169 beds needed	



Addressing gaps in the behavioral health workforce, increasing prevention activities, and increasing access to supportive housing are critical to meeting the behavioral health needs of Florida residents.

#### Workforce:

- Estimated gap of ~25,000 behavioral health professionals (e.g., marriage and family therapists, clinical social workers, and mental health counselors) throughout Florida and at least 34 psychiatrists are needed statewide
- Training opportunities on evidence-based practices for behavioral health workforce throughout the continuum

#### **Prevention:**

- Early screening and detection for substance use and mental illness
- · Provision of education about behavioral health resources
- School-based interpersonal skills building targeting anti-bullying, problem-solving, conflict-resolution

#### Supportive housing:

- State funded housing vouchers for unhoused persons with a serious and persistent mental illness (SPMI) diagnosis
- Housing First Model
- Cost based on fair market rental rate
- · Priority access for individuals transitioning out of psychiatric inpatient, CSU, Residential treatment





